

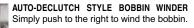
AUTOMATIC THREAD TENSION

The tension needs no adjustment normal sewing. The sewer is always assured of having beautiful stitches even if the thickness of fabric changes. It also can be adjusted manually when necessary.



CONVENIENT STORAGE COMPARTMENT

This holds sewing feet, needles and a spool right at your fingertips. The horizontal spool makes the needle thread feed smoothly, creating an even tension.



NEEDLE UP & DOWN

stops in the UP position

for easy withdrawal of

fabric and to prevent

amming.To lower the

needle for pivoting,

simply touch the needle

•NEAREST OUTLET

Specifications and design subject to change without notice.

Up/down button.

(4) AUTO-LOCK BUTTON

When stitches the selected, the machine will immediately sew locking stitches when the auto-lock button is pressed, then automatically stop. When sewing all other stitches, the machine will sew locking stitches at the end of the current pattern and automatically stop.

(5) REVERSE BUTTON

When stitches \(\frac{1}{2} \) \(\frac{1}{2} \) are selected, the machine will sew in reverse while the reverse button is pressed. If you press the reverse button when sewing all other stitches, the machine will mmediately sew locking stiches and automatically stop.

SPEED SETTING LEVER

You can set the sewing speed variably ranging from ultra low to high speed. The real benefit to you, is that you can easily and precisely control your sewing with full needle power. It is easier to sew around corners and curves especially on thicker fabrics.





FULLY AUTOMATIC SENSOR BUTTONHOLE

Merely set a button on the sensor buttonhole foot. The sensor then sets the necessary length, and the perfect buttonhole is automatically made in one step. There are five styles of buttonholes, square, roundend. kevhole and two decorative buttonholes to choose from.

OTHER OUTSTANDING FEATURES

- izontal spool position for smooth thread feeding. ead path is shown on the machine for easier threading. ep pressure dial is built in to cope with various kinds of fabrics.
- mp is built in for brighter sewing area.

 Ing needle penetration power from DC motor.

 See foot lifter.

- No lubrication is required. Twin needle key.
- Reverse stitch button.
- Self-Diagnoser. Memory Craft 4800 is equipped with a built-in Self-Diagnoser for quick and dependable servicing.

 Failsafe device: A failsafe device warns of any incorrect operation with an electronic beep.

 Soft and elegant with a pure white, smooth surface.

 Plastic hard cover is included.





JANOME SEWING MACHINE CO., LTD.

9909 MA1841A01 Printed in Japan.



D SE C

Memory Craft 400

JANONER

THREAD CUTTER The thread cutter cuts and holds your threads after sewing, avoiding tangled threads.



THREADER Easy needle threading and less strain on your



QUICK FOOT CONVERSION Just lower the lifter and the sewing foot will easily snap into place. Removal is just as easy - one quick touch of a button.



piece feed dog supports fabric on all sides of needle---front, back, left, right. Provides smooth, consistent, pucker-free results on a wide variety of fabric.



Because of extra needle

penetration power and a

newly designed feed dog, any thickness or type of fab-

ric can be sewn smoothly

SEE-THROUGH COVER PLATE The amount of bobbin thread can be checked anytime with the see-through hook cover plate. The hook cover plate touch of a button.



CONVERTIBLE FREE ARM FOR CIRCULAR SEWING

The detachable sewing table easily lifts out of the way to reveal the free arm --so handy for sleeves, cuffs and hard-to-reach areas.



EXTENSION TABLE

The extension table widens the sewing area and has a storage compartment for accessories.



QUILTING GUIDE

The adjustable Quilting Guide teams with measurements on the machine bed to insure straight, parallel rows of quilting stitches... also great as a guide for regular



ICONOGRAPHIC DISPLAY (LCD WITH BACKLIGHT)



The LCD (Liquid Crystal Display) provides information, quidance and tips with easily-understandable graphics.

Turn on the power switch



Jtility stitch sewing







Stitch width and length setting



Display the combined stitches



New

4 MODE STITCH PACKAGES


0 frequently-used stitches can be selected directly from the keypad.



■ B MODE : [Block type characters] ■ C MODE : [Script type characters]



MEMORY BACK-UP FUNCTIONS



Width and length of each pattern in a programmed sequence can

Width and length of each pattern in a programmed sequence can



Store a memorized sequence of up to 50 patterns in each of 3 (A, B, C) modes. Touch the Stock/Call key to recall them for sewing.



TAKE IT EASY.

The Easier The Tools ---The More Creative You Become!

STITCH REFERENCE GUIDE PANEL Number of stitches: 233



1 MODE SELECTION KEY **2TWIN NEEDLE KEY**

3EDITING KEY 45STITCH WIDTH AND LENGTH KEYS

6MESSAGE KEY TURN-OVER MEMORY (TOM) KEY ®ELONGATION KEY

9STOCK/CALL KEY *OAUTOMATIC THREAD TENSION INDICATO*

MODE INDICATORS ®SCREEN SHARPNESS ADJUSTING DIAL (3UP/DOWN NEEDLE POSITION BUTTON @AUTO-LOCK BUTTON

(5) REVERSE BUTTON

®CLEAR KEY **9SPEED SETTING LEVER**





JANOME

VERSATILE FUNCTIONS

PREVIOUS SETTING RECALL


You can memorize the last stitch in each node for self-recall of the last stitch settings.

BUZZER SOUND SETTING

Buzzer sound setting let's you select either sound on or off for your convenient sewing.



LCD shows the selection of machine settings





MULTIPLE LANGUAGE CAPABILITY

Multiple language setting you car choose one of 10 languages.











Exclusive

PROFESSIONAL RESULTS



Stitches 45-60 can be elongated up to 5 times their normal length.





The Auto-Lock button enables you to se- The Mirror Image function increases your cure the end of a seam or pattern se-creative options. Lettering in block and quence. It also automates single-pattern script can be reduced to 2/3 normal size.

AVAVAVA

ABC ABC