Stitch overview

Utility stitches

| o tility . | Utility stitches | | | | | |
|--|---------------------------|---------------------------|--------------------------------|--|--|--|
| Stitch | Stitch number (710) | Stitch number (720) | Name | Description | | |
| | 1.1.1 | 1.1.1 | Straight stitch | For seaming and topstitching. Select from 37 different needle positions. Note: This stitch makes a stronger tie-off than stitch 2.1.1. | | |
| | 1.1.2 | 1.1.2 | Stretch triple straight stitch | Reinforced seam. Topstitching. | | |
| 477 | 1.1.3 | 1.1.3 | Stretch tricot stitch | For sewing seams on stretch fabrics. | | |
| | 1.1.4 | 1.1.4 | Basting stitch | Single stitch used for basting. Touch foot control to sew one stitch. Move fabric manually to desired position and touch foot control again to sew another stitch. | | |
| | 1.1.5 | 1.1.5 | Zigzag stitch | Reinforce seams, clean finish and stretch sewing. | | |
| \{ | 1.1.6 | 1.1.6 | Stretch triple zigzag stitch | Elastic stitch for decorative hems or topstitching. | | |
| <u> </u> | 1.1.7 | 1.1.7 | Three-step zigzag stitch | Sewing elastic, darning, patching and decorative sewing. | | |
| \$ | 1.1.8 | 1.1.8 | Elastic stitch | Sewing elastic, darning, patching and lace insertion. | | |
| N | 1.1.9 | 1.1.9 | Z-zigzag stitch | Applique, couching, eyelets. | | |
| 888 | 1.1.10 | 1.1.10 | Honeycomb stitch | Decorative stitch for stretch fabrics and hems. Also used with elastic thread in the bobbin. | | |
| \\\\\\\\\\\\\\\\\\\\\\\\\\\\\\\\\\\\\\ | 1.1.11 | 1.1.11 | Bridging stitch | Joining fabrics and quilt batting, decorative stitch for quilting, hemstitching. | | |
| γ_{λ} | 1.1.12 | 1.1.12 | Foundation elastic stitch | Joining stitch for undergarments, terry cloth, leather, bulky fabrics where overlapping the seams. | | |
| | 1.1.13 | 1.1.13 | Crosshem stitch | Elastic decorative hem for stretch fabrics. Also suitable for joining fabrics and quilt batting. | | |
| <u> </u> | 1.1.14 | 1.1.14 | Blindhem stitch | Sewing blindhems on woven fabrics. | | |
| \ | 1.1.15 | 1.1.15 | Elastic blindhem stitch | Sewing blindhems on stretch fabrics. | | |
| | 1.2.1 | 1.2.1 | Closed overlock | Seam and overcast stretch fabrics in one step. | | |
| == == | 1.2.2 | 1.2.2 | Elastic overcast | Seam and overcast stretch fabrics in one step. | | |
| | 1.2.3 | 1.2.3 | Overlock | Seam and overcast stretch fabrics in one step. | | |
| | 1.2.4 | 1.2.4 | Light knit fabric patching | For patching and sewing hems in stretch fabrics. | | |

| | 1.2.5 | 1.2.5 | Closed overlock | Seam and overcast in one step, patch, hem. |
|--|-------|--------|--|---|
| | 1.2.6 | 1.2.6 | Compensed closed overlock | For patching, sewing hems, sewing seams and overcasting in stretch fabrics. |
| 27 27 27 27 27 27 27 27 | 1.2.7 | 1.2.7 | Mock cover hem | Create the look of a serger cover hem for stretch fabrics. |
| 84444 | N.A | 1.2.8 | Mock cover hem | Create the look of a serger cover hem for stretch fabrics. |
| TITITIT | 1.2.8 | 1.2.9 | Open overlock blindhem | Create decorative overlock blindhem for woven fabrics. |
| | 1.2.9 | 1.2.10 | Closed overlock blindhem | Create decorative overlock blindhem for stretch fabrics. |
| | 1.3.1 | 1.3.1 | Standard buttonhole | Basic buttonhole for blouses, shirts and jackets. Also for pillowcases. |
| | 1.3.2 | 1.3.2 | Rounded buttonhole with crosswise tack | Buttonhole for garments. |
| * | 1.3.3 | 1.3.3 | Eyelet buttonhole with pointed tack | Tailors buttonhole or decorative buttonhole. |
| *************************************** | 1.3.4 | 1.3.4 | Rounded buttonhole | Buttonhole for light garments or jackets. |
| ***** | 1.3.5 | 1.3.5 | Stretch buttonhole | Buttonhole for stretch fabrics. |
| | 1.3.6 | 1.3.6 | Decorative eyelet buttonhole | Decorative buttonhole for jackets. |
| Į, | N.A | 1.3.7 | Decorative eyelet buttonhole | Decorative buttonhole for jackets. |
| ************************************** | N.A | 1.3.8 | Heirloom eyelet buttonhole | Decorative heirloom buttonhole. |
| *************************************** | 1.3.7 | 1.3.9 | Heirloom eyelet buttonhole | Decorative heirloom buttonhole. |
| (Pop) | 1.3.8 | 1.3.10 | Button sewing | Sew on buttons or tacking. |
| | 1.3.9 | 1.3.11 | Bound buttonhole | Foundation stitch for bound buttonhole. |
| • | 1.4.1 | 1.4.1 | Eyelet | For belts, laces, heirloom sewing, etc. |
| | 1.4.2 | 1.4.2 | Decorative eyelet | For belts, laces, heirloom sewing, etc. |

| _ | |
|---|----|
| ì | ₹ |
| } | = |
| ť | 3 |
| - | ₹ |
| 7 | 5 |
| 2 | 5 |
| Ž | Ξ. |
| t | = |
| | |

| | N.A | 1.4.3 | Decorative eyelet | Decorative eyelet for heirloom sewing. |
|---|-------|--------|--|---|
| * | 1.4.3 | 1.4.4 | Decorative eyelet | For belts, laces, heirloom sewing, etc. |
| | 1.4.4 | 1.4.5 | Programmable darning stitch | To darn or mend small holes, begin stitching over hole, touch reverse for continuous darning and stop. |
| | 1.4.5 | 1.4.6 | Programmable reinforced darning stitch | Darn and mend work clothes, jeans, table cloths and linen towels. Stitch over hole, touch reverse for continuous darning and auto stop. |
| | 1.4.6 | 1.4.7 | Bartack | Reinforce pockets, shirt openings, belt loops as well as at lower end of a zipper. |
| | 1.4.7 | 1.4.8 | Denim bartack | Reinforce pockets, shirt openings, belt loops as well as at lower end of a zipper. |
| A | 1.4.8 | 1.4.9 | Decorative bartack | Reinforce pockets, shirt openings, belt loops as well as at lower end of a zipper. |
| X | 1.4.9 | 1.4.10 | Cross bartack | Reinforce pockets, shirt openings and belt loops. |


Decorative stitches (720)



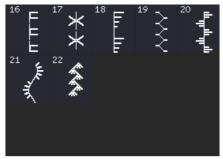
2.1 Quilt stitches -Handlook stitches




2.3 Quilt stitches - Crazy patch stitches




2.2 *Quilt stitches - Stippling stitches*




2.3 Quilt stitches - Crazy patch stitches



2.2 Quilt stitches - Stippling stitches



3.1 Needle art stitches - Cross stitches




3.1 Needle art stitches -Cross stitches



hand embroidery stitches





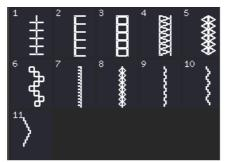
4.2 Satin stitches -Satin elements




4.3 Satin stitches - Borders




5.2 Decorative stitches -*Art stitches*



3.2 Needle art stitches -Needlework stitches



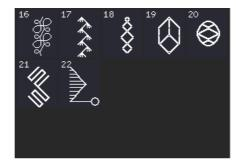
4.1 Satin stitches -Scallop edges




4.2 Satin stitches -Satin elements




5.1 Decorative stitches -Leaves and flowers




5.2 Decorative stitches -*Art stitches*



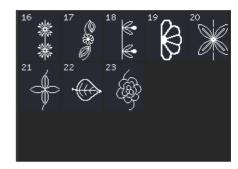
3.3 Needle art stitches -*Antique hand embroidery stitches*



4.1 Satin stitches -Scallop edges



4.3 Satin stitches - Borders



5.1 Decorative stitches -Leaves and flowers



5.3 Decorative stitches -Ornamental stitches



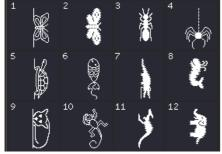
5.3 Decorative stitches - Ornamental stitches




5.4 Decorative stitches -Maxi art stitches



6.1 Miscellaneous stitches - Bows and hearts



6.2 Miscellaneous stitches - Animal stitches




6.3 Sewing techniques - Fun stitches



6.3 Sewing techniques - Fun stitches



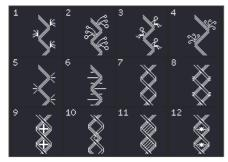
7.1 Monogram stitches -Monogram 1



7.1 Monogram stitches -Monogram 1



7.1 Monogram stitches -Monogram 1



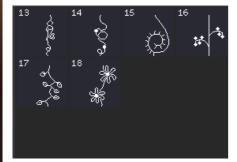
8.1 Stitch techniques - Ribbon stitches



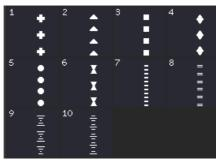
8.1 Stitch techniques - Ribbon stitches



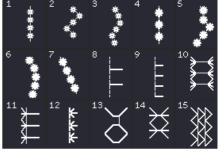
8.2 Stitch techniques - Stacking stitches



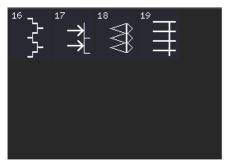
8.2 Stitch techniques - Stacking stitches



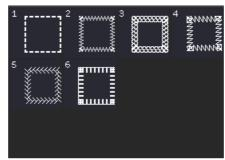
8.3 Stitch techniques - Floating stitches



9.1 Additional stitches - Optional feet stitches

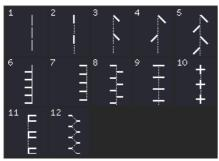


9.1 Additional stitches - Optional feet stitches



9.2 Additional stitches -Four direction sewing

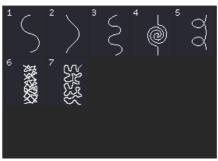
Decorative stitches (710)



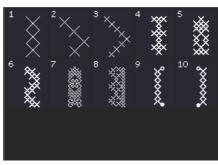
2.1 Quilt stitches - Handlook stitches



2.3 Quilt stitches - Crazy patch stitches



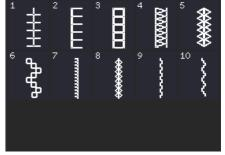
2.2 Quilt stitches - Stippling stitches



3.1 Needle art stitches - Cross stitches



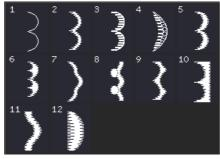
2.3 Quilt stitches - Crazy patch stitches



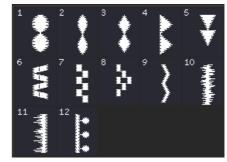
3.2 Needle art stitches -Needlework stitches




3.3 Needle art stitches - Antique hand embroidery stitches



4.1 Satin stitches - Scallop edges



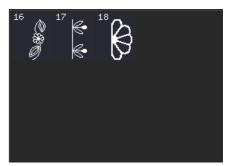
4.2 Satin stitches - Satin elements




4.3 Satin stitches - Broders



5.1 Decorative stitches - Leaves and flowers



5.1 Decorative stitches - Leaves and flowers




5.2 Decorative stitches - Art stitches



5.3 Decorative stitches - Ornamental stitches



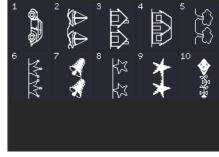
5.3 Decorative stitches - Ornamental stitches



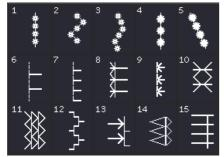
6.1 Miscellaneous stitches - Bows and hearts



6.2 Miscellaneous stitches - Animal stitches



6.3 Sewing techniques -Fun stitches



7.1 Optional feet stitches

Alphabets




Comic



Outline (720)



Script



Cyrillic